

Hybrid automatic barrier

for beams measuring 2 to 8 m



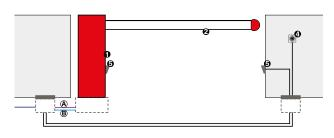
- Hybrid technology: Hydraulic + Brushless motor
- Barrier with "unlimited" springs: over 2,000,000 continuous use cycles without special maintenance
- Extreme logistics optimisation: only one barrier model and two springs for sectional beams measuring 2 to 8 m, right or left version and for different speeds
- Removable housing available in 4 colours or stainless steel
- High opening speed (selectable electronically): from 1.5 seconds for 2 m gateways up to 6 seconds for 8 m gateways.
- Easy-to-program and technologically advanced control unit: Integrated encoder (with reverse in the event of obstacle), two integrated Loop Detectors, assorted Master/Slave logics and management (opposing barriers)
- Integrated flashing LED traffic light with anti-vandalism system and LED lights for beam (accessories)
- Compatible with 620 and 640 foundation plate (Retrofit)



Available starting May 2012



TYPICAL INSTALLATION EXAMPLE



- A Low voltage cabling ■ 3 cables 3x0.5
- **B** Power cabling (230V)
 1 cable 2x1.5+T

N.B: Cable sections in mm²

Ref.	Q.ty	Description of material	ltem code	Kit
0	1	B680 barrier body with built-in E680 control unit	104680	Not available
0	1	RAL 3020 Red housing	416016	
0	1	Foundation plate	490139	
0	1	L pocket and balance screw	428437	
0	1	L coupling	428616	
0	1	Initial beam L 4 m	428048	
0	1	Final beam L 4.3 m	428051	
0	1	Integrated flashing traffic light	410022	
	1	Beam light connection kit	390992	
	1	LED luminous cord package containing 11 m	390993	
0	1	RP 433 SLH receiver board	787824	
	1	XT2433 SLH LR two-channel transmitter	787007	
6	1	XP15B photocell pair	785149	
	1	Aluminium columns for XP 15B (maximum height 628 mm)	401039	
	1	Found. plate for XP15B columns	737637	
0	1	T10 key button	401010001/36	
	1	Support fork for beams S/L	728487	
	1	Fork support plate	737621	
	1	Reflective strip kit	490117	



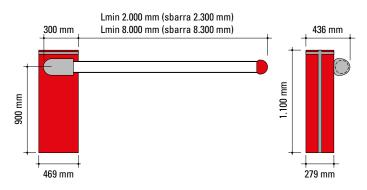
B680H from 2 m to 8 m

Model	Use		Control	ltem code	
	Beam Opening Us		Use	unit	
	length (m)	time (s)	frequency (%)		
pright B680H	From 2.3 m to 8.3 m	From 1.5 s (2 m) to 6 s (8 m)	Continuous (100%)	Built-in E680	104680

The B680H upright package includes: barrier upright with control unit and absolute encoder, hydraulic motion transmission system, accessories for installation, triangular release key.

It DOES NOT include the pocket and balance spring (sold together under another part nr.).

Power supply voltage	100 to 240 Vac 50 (60) Hz
Electric motor	Brushless 36 Vdc
Absorbed power	240 W
Absorbed current	1.1 A (a 230 V)
Motor rotation speed	1,000 to 6,000 r.p.m.
Pump flow rate	3,2 l/min (max)
Electronic deceleration	Absolute encoder
Operating ambient temperature	-20°C to +55°C'
Weight	85 kg (65 kg upright + 20 kg housing)
Type of oil	FAAC HP OIL
Barrier body treatment	100 micron epoxy zinc-plating anti-corrosion treatment + paint
Protection class	IP44
Type of beam	Round with safety edge and designed to fit lights
Dimensions (L x D x H) in mm	469x279x1100 (see drawing)



CONTROL UNITS

SPECIFIC ACCESSORIES



Built-in E680 electronic board Technical specifications page 150



RAL 3020 Red housing

Item code 416016



RAL 5011 Blue housing

Item code 416017



RAL 9010 White housing

Item code 416018



RAL 9006 Grey housing

Item code 416019



RAL 9006 stainless steel housing Item code 416020

S: UP TO 5 m PASSAGE (5.3 m BEAM)

Accessories for S round beams depending on net gateway clearance	Lights	Skirt	Foot
up to 4.5 m	Х	X	Х
from 4.5 to 5 m	Х		
from 4.5 to 5 m sectional (with coupling)			

- All beams are supplied with protective rubber on the bottom side and designed to fit lights on the top side. Reflective strips are not included.
- The beam profiles feature an elliptic section for operation even in windy areas.
- The sectional beam coupling is invisible once it is installed.

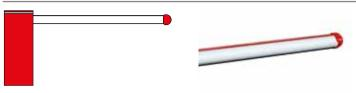
SPECIFIC ACCESSORIES



S pocket and balance screw


Item code	428436
Price (euro)	163.20

One-piece S beams



Model	ltem code
One-piece S Beam 2.3 m	428045
One-piece Beam 3.3 m	428042
One-piece Beam 4.3 m	428043
One-piece Beam 5.3 m	428044

Sectional S beams



Model	ltem code
S coupling	428615
Initial S Beam 2.3 m	428045
Initial S Beam 3.3 m	428042
Final S beam 2 m	428046

L: FROM 5 TO 8 m PASSAGE (8.3 m BEAM)

Accessories for L round beams depending on net gateway clearance	Lights	Skirt	Foot
from 5 m to 7 m	Х	Х	Х
from 7 m to 7.5 m	Х	X (without foot)	X (without skirt)
from 7.5 m to 8 m	Х		X

SPECIFIC ACCESSORIES

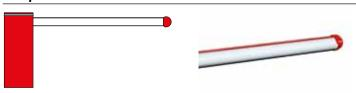


- All beams are supplied with protective rubber on the bottom side and designed to fit lights on the top side. Reflective strips are not included.
- The beam profiles feature an elliptic section for operation even in windy areas.
- The sectional beam coupling is invisible once it is installed.

L pocket and balancing screw

Item code 428437

One-piece L beams



Model	ltem code	
One-piece Beam L 5.3 m	428047	

Sectional L beams





Model	ltem code
Upright L	428616
Initial L Beam 4 m	428048
Final L Beam 2.3 m	428049
Final L Beam 3.3 m	428050
Final L Beam 4.3 m	428051

SPECIFIC ACCESSORIES



Pivoting round beams

Length	2,500 mm
Item code	428175
Price (euro)	190.70
Length	3,000 mm
Item code	428176



Stainless steel pocket for pivoting round beams (S spring required)

428163 Item code

Spring S (for pivoting round beams)

Item code 63000169



Foundation plate

Item code 490139



Integrated flashing traffic light *

410022



Kit for connecting S/L round beam lights

390992 Item code



Package containing 11 m LED luminous cord

Item code



2 m skirt kit for S/L round beam

Item code 428441



End foot for S/L round beam

Item code 428442



Fork support plate

Item code



Support fork for S/L round beam

Item code



Adjustment screw for S/L round beam support fork

Item code



Articulated beam kit for S round beam (max 4 m)

428444 Item code



Additional triangular release key (10 pcs package)

Item code



XBAT connection kit

Item code



XBAT 24 emergency battery kit (not compatible with E 124)

Item code



Reflective strip kit

490117 Item code

Release lock with customised key from no. 1 to no. 36

Item code from 71209101 to 71209136

ACCESSORIES FOR SPECIFIC USES

Anti-vandal valve per B680H (**)

It protects the hydraulic system if the beam is forced

Item code 401069

Anti-panic unit (**)

For manual opening of the beam in the event of a power cut

Item code 401051

Break out sensor for pivoting round beams

Item code 390828

- (*) It is also possible to connect the FAACLED 24V external flashing light, see pg. 167
- (*) the anti-panic and anti-vandalism valve cannot be used on the same barrier.